## STATISTICAL REPORT

OF.

GRADES AWARDED

*2016-17/I* 



## FUBRUARY-2017

Office of the Dean of Academic Affairs

Indian Institute of Technology Kanpur

## LIST OF CONTENTS

S.No. CONTENTS Page No.

1	Figure 1: Distribution of all grades awarded to UG and PG students	1
	Across the institute.	
2	Figure 2: Distribution of all grades awarded to UG students	1
3	Figure 3: Distribution of all Core courses grades awarded to UG students	2
4	Figure 4: Distribution of all grades awarded to PG students	2
5	Figure 5: Distribution of all grades awarded to UG students	3
6	Figure 6: Distribution of all grades awarded to PG students	4
7	Figure 7: AE department distribution of grades awarded to UG students	5
8	Figure 8: BSBE department distribution of grades awarded to UG students	5
9	Figure 9: CE department distribution of grades awarded to UG students	6
10	Figure 10: CHE department distribution of grades awarded to UG students	6
11	Figure 11: CHM department distribution of grades awarded to UG students	7
12	Figure 12: CSE department distribution of grades awarded to UG students	7
13	Figure 13: EE department distribution of grades awarded to UG students	8
14	Figure 14: ES department distribution of grades awarded to UG students	8
15	Figure 15: HSS department distribution of grades awarded to UG students	9
16	Figure 16: IME department distribution of grades awarded to UG students	9
17	Figure 16: Design department distribution of grades awarded to UG students	10
18	Figure 17: ME department distribution of grades awarded to UG students	10
19	Figure 18: MSE department distribution of grades awarded to UG students	11
20	Figure 19: MTH department distribution of grades awarded to UG students	11
21	Figure 20: PHY department distribution of grades awarded to UG students	12
22	Figure 22: AE department distribution of grades awarded to PG students	13
23	Figure 23: BSBE department distribution of grades awarded to PG students	13
24	Figure 24: CE department distribution of grades awarded to PG students	14
25	Figure 25: CHE department distribution of grades awarded to PG students	14
26	Figure 26: CHM department distribution of grades awarded to PG students	15
27	Figure 27: CSE department distribution of grades awarded to PG students	15
28	Figure 28: EE department distribution of grades awarded to PG students	16
29	Figure 39: ES department distribution of grades awarded to PG students	16
30	Figure 30: HSS department distribution of grades awarded to PG students	17
31	Figure 31: IME department distribution of grades awarded to PG students	17
32	Figure 32: Design department distribution of grades awarded to PG students	18
33	Figure 33: ME department distribution of grades awarded to PG students	18
34	Figure 34: MSE department distribution of grades awarded to PG students	19
35	Figure 35: MSP department distribution of grades awarded to PG students	19
36	Figure 36: MTH department distribution of grades awarded to PG students	20
37	Figure 37: PHY department distribution of grades awarded to PG students	20
38	Figure 38: PSE department distribution of grades awarded to PG students	21

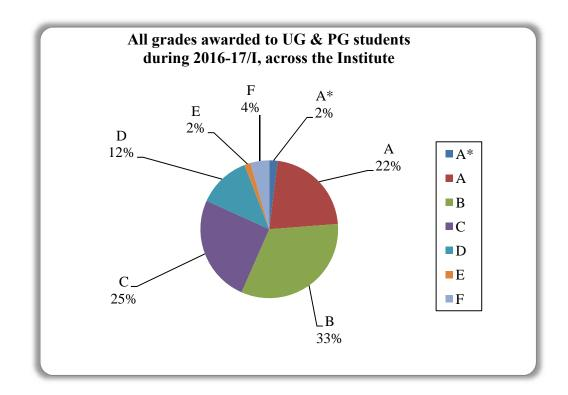


Figure 1
Distribution of all grades awarded to UG and PG students across the institute

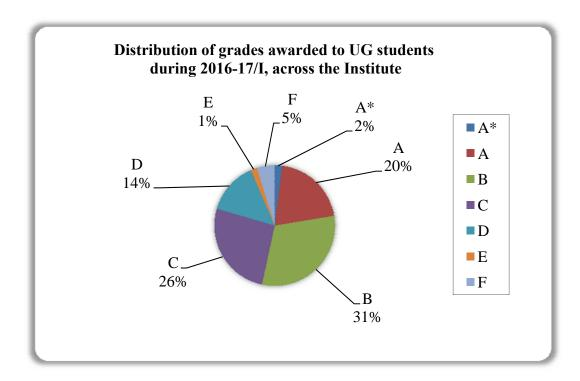


Figure 2 (UG students) include all students who have a 5 or 6-digit roll number (All B.Tech, Msc-2yr, BT part of BT-MT)

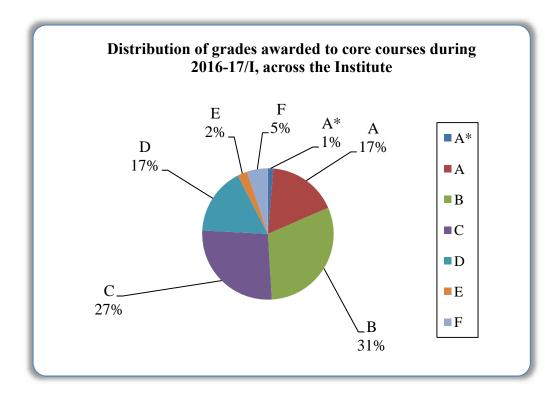
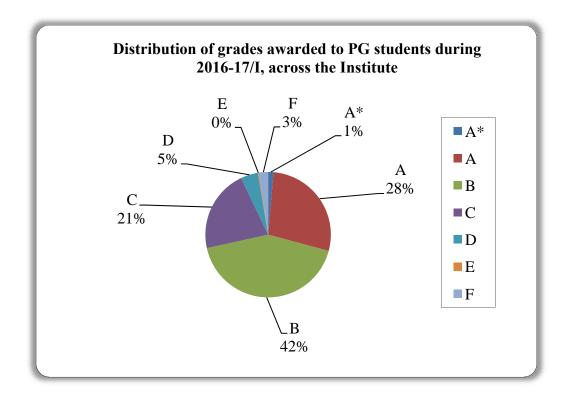


Figure3:
Data for Core course numbers: ART105A, ART106A, CHM101A, CHM102A, ECO101A, ENG112A, ENG123A, ESC101A, ESC201A, ESO201A, ESO202A, ESO203A, ESO204A, ESO205A, ESO206A, ESO207A, ESO208A, ESO209A, ESO213A, LIF101A, MSO202A, MSO203B, MTH101A, PHI142A, PHI143A, PHY101A, PHY102A, PHY103A, PSY151A, PSY152A, SOC171A, SOC173A, TA101A, TA201A, TA202A



**Figure 4:** PG students include all students (All M.Tech, MT Part of BT-MT, PhD, MBA, M.Des, VLFM)

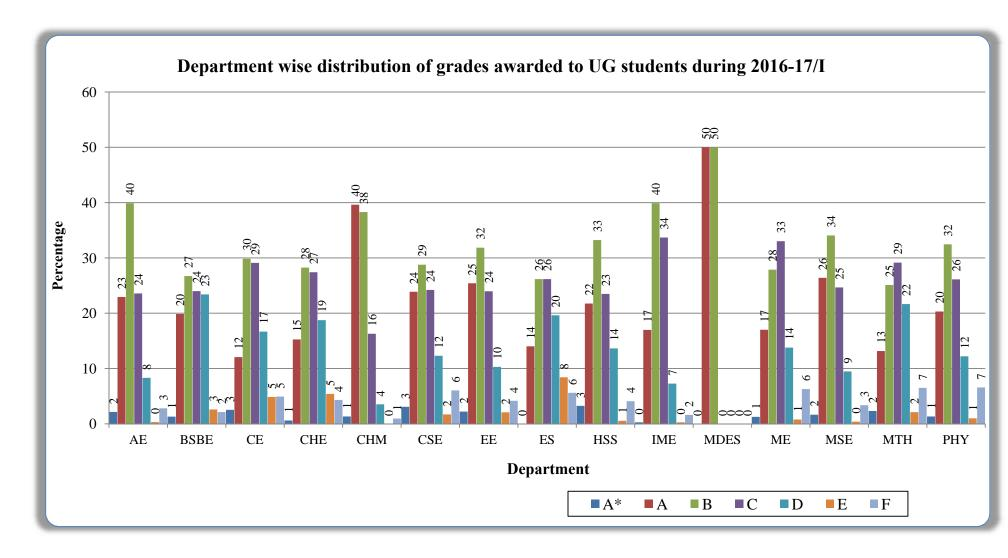
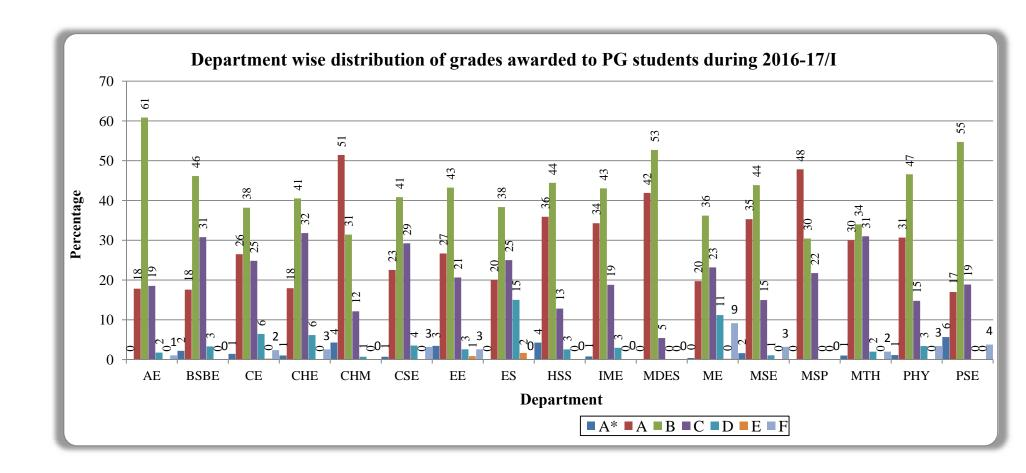
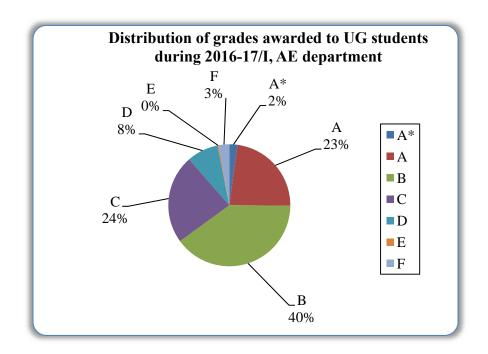


Figure 5 Distribution of all grades awarded to UG students



**Figure 6:** Distribution of all grades awarded to PG students



**Figure 7**Data for course numbers: AE201A, AE311A, AE321A, AE331A, AE441A, AE451A, AE461A, AE606A, AE614A, AE618A, AE663A, AE664A, AE684A, AE686A, AE777A, TA101A

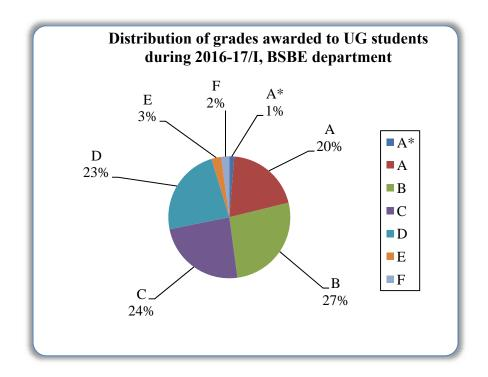


Figure 8
Data for course numbers: BSE211A, BSE311A, BSE312A, BSE411A, BSE412A, BSE492A, BSE611A, BSE631A, BSE655A, BSE656A, ESO206A, LIF101A

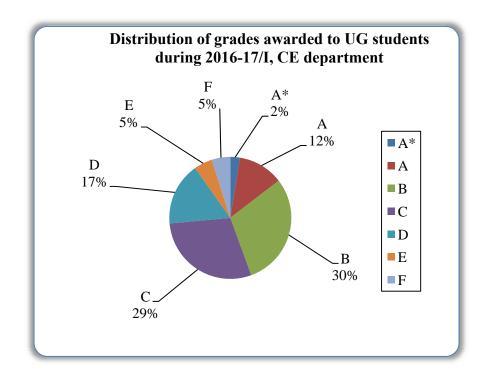
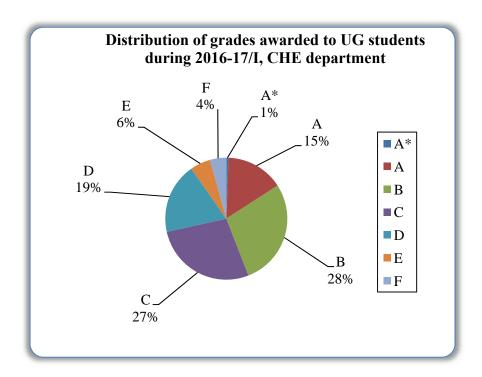


Figure 9
Data for course numbers: CE213A, CE241A, CE311A, CE331A, CE351A, CE361A, CE371A, CE441B, CE451A, CE471A, CE481A, CE605A, CE606A, CE615A, CE620A, CE621A, CE631A, CE640A, CE641A, CE651A, CE664A, CE665A, CE666A, CE671A, CE677A, CE678A, CE689A, ESO202A, ESO208A



**Figure 10**Data for course numbers: CHE251A, CHE312A, CHE313A, CHE352A, CHE362A, CHE453A, CHE492A, CHE611A, CHE613A, CHE621A, CHE641A, CHE652A, CHE678A, ESO201A

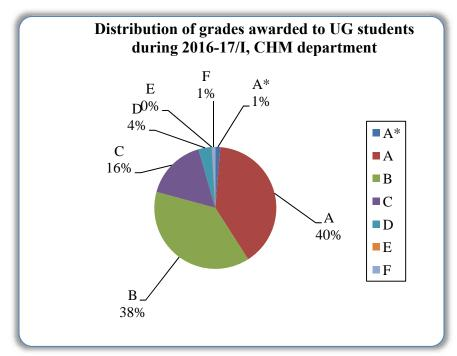
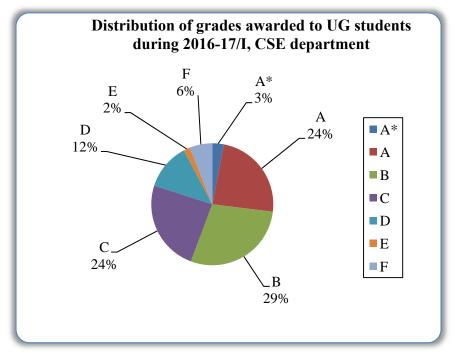


Figure 11
Data for course numbers: CHM101A, CHM102A, CHM203A, CHM303A, CHM305A, CHM321A, CHM345A, CHM401A, CHM421A, CHM423A, CHM441A, CHM503A, CHM521A, CHM602A, CHM611A, CHM612A, CHM621A, CHM631A, CHM646A, CHM655A, CHM664A, CHM683A, CHM696A, CHM698A, IDC601A



**Figure 12**Data for course numbers: CS201A, CS202A, CS203B, CS252A, CS330A, CS340A, CS345A, CS350A, CS425A, CS455A, CS615A, CS630A, CS637A, CS639A, CS671A, CS698F, CS698N, CS719A, CS749A, CS750A, CS771A, CS774A, ESC101A, ESO207A

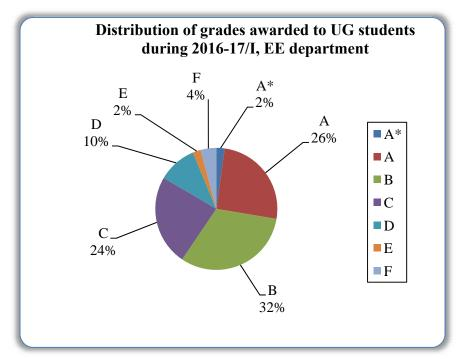
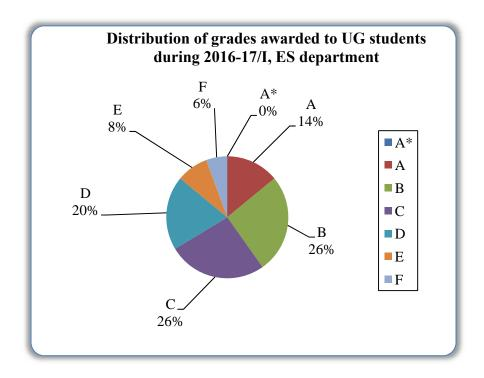


Figure 13
Data for course numbers: EE200A, EE320A, EE330A, EE370A, EE380A, EE601A, EE602A, EE604A, EE605A, EE607A, EE610A, EE614A, EE616A, EE621A, EE624A, EE629A, EE634A, EE641A, EE642A, EE647A, EE650A, EE653A, EE654A, EE659A, EE663A, EE664A, EE673A, EE678A, EE683A, EE698G, ESC201A, ESO203A



**Figure 14**Data for course numbers: ES651A, ESO213A

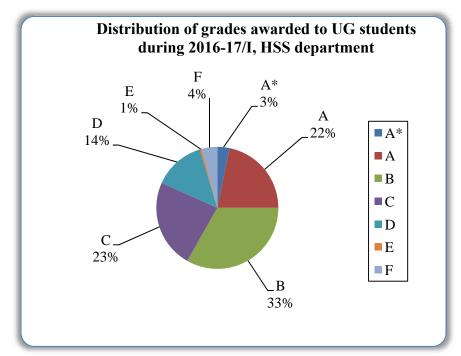
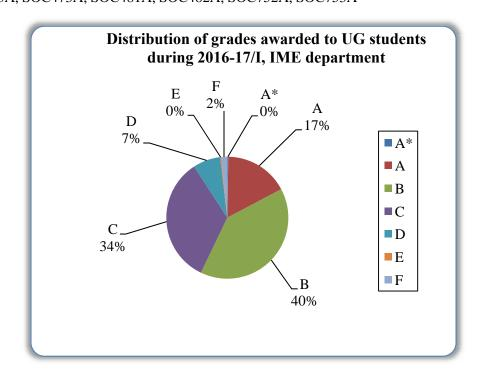


Figure 15
Data for course numbers: ART105A, ART106A, ART401A, ART402A, ECO101A, ECO201A, ECO261A, ECO301A, ECO321A, ECO341A, ECO411A, ECO412A, ECO501A, ECO504A, ECO523A, ECO535A, ECO750A, ECO760A, ENG112A, ENG123A, ENG439A, ENG445A, ENG448A, ENG742A, ENG754A, HSS403A, PHI142A, PHI143A, PHI446A, PHI450A, PSY151A, PSY152A, PSY451A, PSY770A, PSY789A, PSY790A, SOC171A, SOC173A, SOC473A, SOC481A, SOC482A, SOC752A, SOC753A



**Figure 16**Data for course numbers: IME602A, IME636A, IME639A, IME641A, IME692A, MBA601A, MBA606A, MBA611A, MBA631A, MBA634A, MBA637A, MBA651A, MBA663A, MBA664A, MBA712A, MBA713A, MBA744A, MBA745A, MBA746A, MBA765A, MBA766A, MBA781A, MBA782A

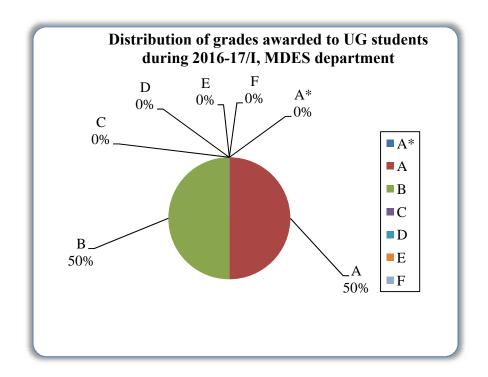


Figure 17
Data for course numbers: DES601A, DES604A

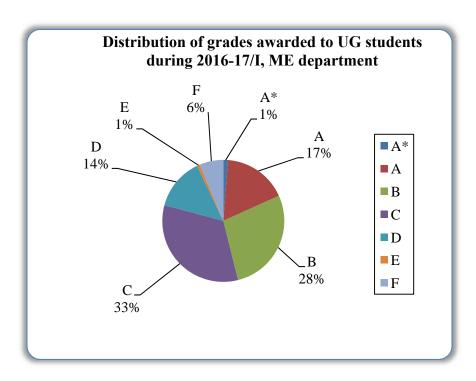
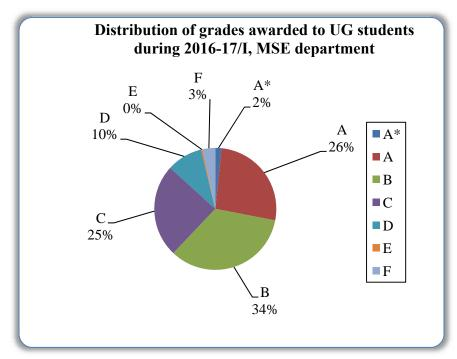


Figure 18

Data for course numbers: ESO204A, ESO209A, ME251A, ME301A, ME321A, ME352A, ME359A, ME361A, ME401A, ME451A, ME623A, ME630A, ME631A, ME641A, ME647A, ME662A, ME685A, ME690A, ME698P, ME698R, ME698S, ME727A, ME742A, ME756A, ME761A, ME763A, NT602A, NT611A, TA202A



**Figure 19**Data for course numbers: ESO205A, MSE201A, MSE301A, MSE302A, MSE303A, MSE311A, MSE313A, MSE608A, MSE628A, MSE629A, MSE642A, MSE650A, MSE658A, MSE659A, MSE670A, MSE671A, MSE681A, MSE682A, MSE693A, MSE694A, TA201A

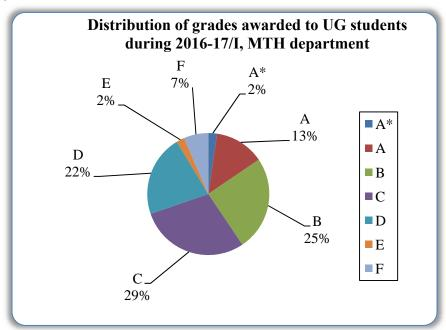
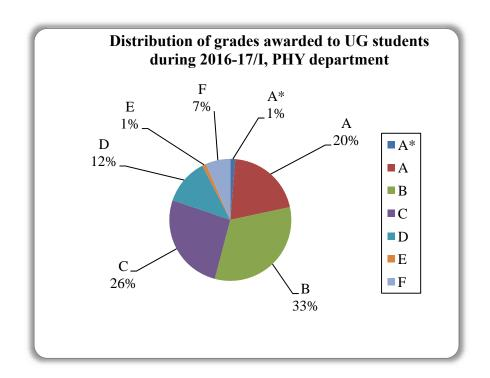


Figure 20
Data for course numbers: MSO202A, MSO203B, MTH101A, MTH201A, MTH202A, MTH204A, MTH205A, MTH215A, MTH301A, MTH305A, MTH401A, MTH403A, MTH405A, MTH409A, MTH412A, MTH415A, MTH417A, MTH425A, MTH428A, MTH515A, MTH517A, MTH523A, MTH612A, MTH648A, MTH649A, MTH656A, MTH658A, MTH667A, MTH673A, MTH676A, MTH688A, MTH690A, MTH701A, MTH754A



**Figure 21**Data for course numbers: PHY101A, PHY102A, PHY103A, PHY224A, PHY301A, PHY303A, PHY305A, PHY307A, PHY315A, PHY400A, PHY401A, PHY407A, PHY421A, PHY431A, PHY441A, PHY461A, PHY462A, PHY501A, PHY502A, PHY543A, PHY552A, PHY555A, PHY556A, PHY563A, PHY568A, PHY598A, PHY599A, PHY601A, PHY615A, PHY647A, PHY672A, PHY681A, PHY682A, PHY690C, PHY690G

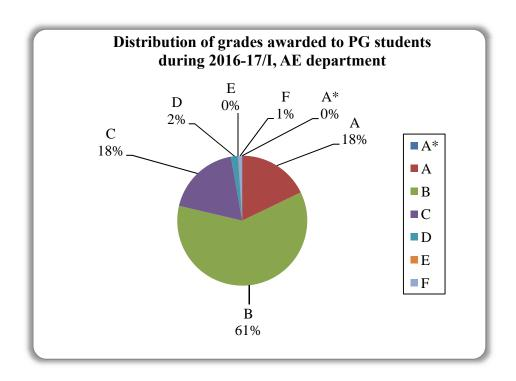
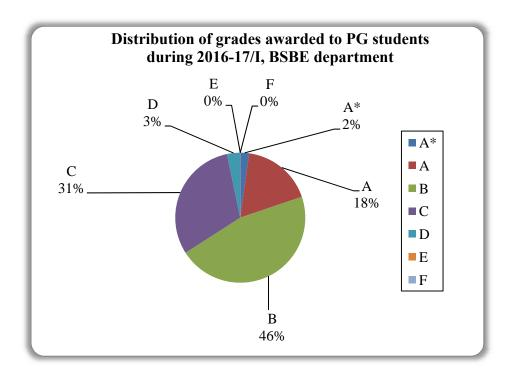
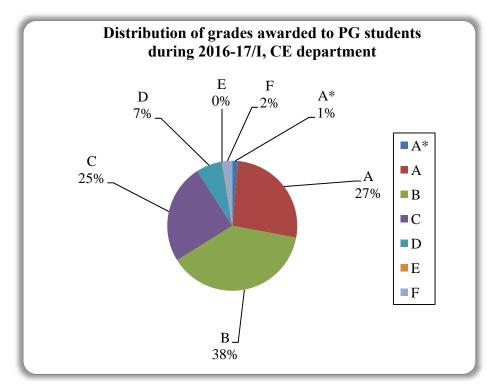


Figure 22
Data for course numbers: AE601A, AE602A, AE606A, AE610A, AE614A, AE618A, AE647A, AE663A, AE664A, AE670A, AE684A, AE686A, AE688A, AE777A



**Figure 23**Data for course numbers: BSE611A, BSE613A, BSE631A, BSE651A,BSE655A, BSE656A



**Figure 24**Data for course numbers: CE441B, CE483A, CE603A, CE604A, CE605A, CE606A, CE610A, CE611A, CE615A, CE620A, CE621A, CE631A, CE638A, CE640A, CE641A, CE651A, CE664A, CE665A, CE666A, CE671A, CE677A, CE678A, CE683A, CE689A, CE701A, CE723A

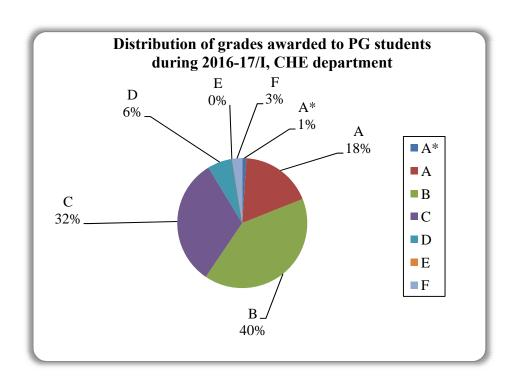


Figure 25
Data for course numbers: CHE601A, CHE611A, CHE613A, CHE621A, CHE631A, CHE641A, CHE652A, CHE661A, CHE675A, CHE678A

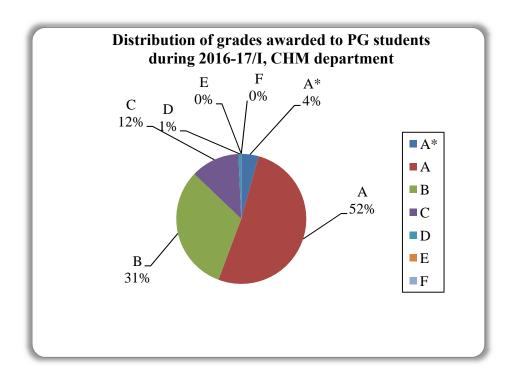


Figure 26
Data is for course numbers: CHM503A, CHM600A, CHM602A, CHM609A, CHM611A, CHM612A, CHM621A, CHM629A, CHM631A, CHM646A, CHM649A, CHM655A, CHM664A, CHM683A, CHM696A, CHM698A, IDC601A

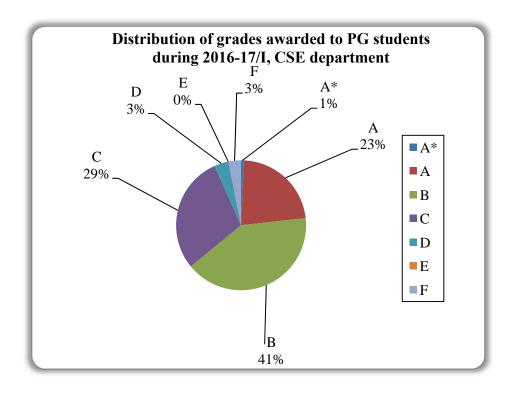


Figure 27
Data for course numbers: CS330A, CS345A, CS455A, CS498A, CS601A, CS602A, CS615A, CS630A, CS637A, CS639A, CS671A, CS698F, CS698N, CS719A, CS720A, CS749A, CS750A, CS771A, CS774A, ESO207A

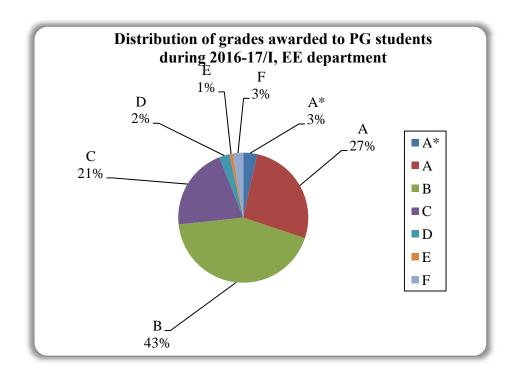
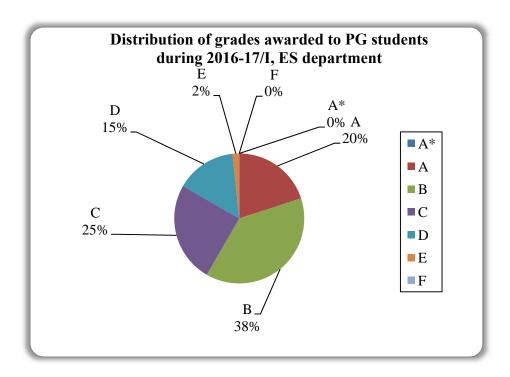


Figure 28
Data for course numbers: EE601A, EE602A, EE604A, EE605A, EE610A, EE614A, EE616A, EE617A, EE621A, EE622A, EE624A, EE629A, EE630A, EE631A, EE632A, EE634A, EE641A, EE642A, EE645A, EE647A, EE650A, EE653A, EE654A, EE659A, EE660A, EE663A, EE664A, EE673A, EE678A, EE683A, EE684A, EE685A, EE688G



**Figure 29**Data for course numbers: ES643A, ES644A, ES650A, ES651A, ES654A, ES655A

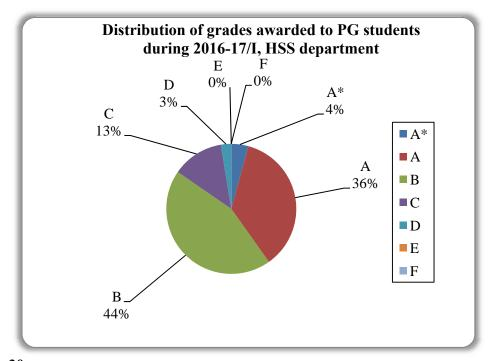


Figure 30
Data for course numbers: ART707A, ART708A, ART709A, ECO501A, ECO523A, ECO535A, ECO732A, ECO737A, ECO750A, ECO751A, ECO760A, ENG701A, ENG707A, ENG715A, ENG716A, ENG733A, ENG742A, ENG751A, ENG754A, PHI751A, PHI753A, PHI757A, PHI782A, PSY451A, PSY720A, PSY770A, PSY776A, PSY789A, PSY790A, SOC720A, SOC721A, SOC746A, SOC752A, SOC753A

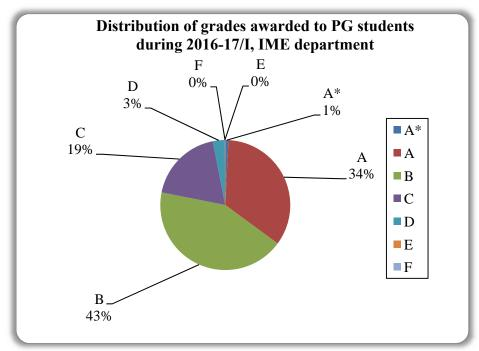


Figure 31
Data for course numbers: IME602A, IME603A, IME605A, IME636A, IME639A, IME641A, IME692A, MBA601A, MBA606A, MBA611A, MBA623A, MBA631A, MBA634A, MBA637A, MBA651A, MBA663A, MBA664A, MBA677A, MBA697A, MBA712A, MBA713A, MBA744A, MBA745A, MBA746A, MBA765A, MBA766A, MBA773A, MBA774A, MBA781A, MBA782A, VLM601, VLM602, VLM603, VLM604, VLM605, VLM606.

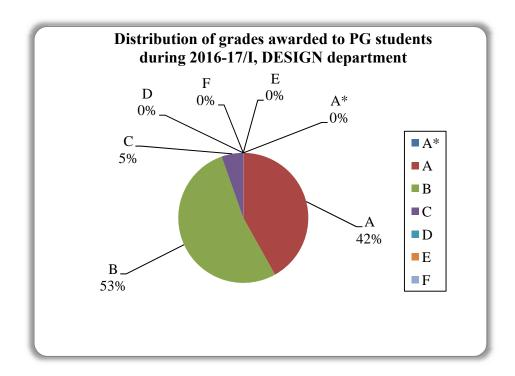


Figure 32
Data for course numbers: DES601A, DES604A, DES605A, DES681A

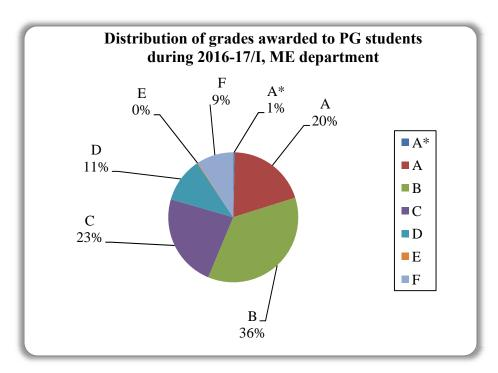
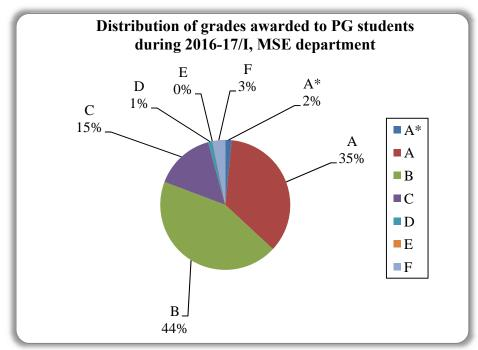


Figure 33
Data for course numbers: ME621A, ME623A, ME625A, ME630A, ME631A, ME641A, ME647A, ME661A, ME662A, ME681A, ME685A, ME689A, ME690A, ME698R, ME698S, ME721A, ME727A, ME742A, ME756A, ME761A, ME763A, ME770A, ME850A, NT602A, NT611A



**Figure 34**Data for course numbers: MSE608A, MSE615A, MSE626A, MSE628A, MSE629A, MSE642A, MSE650A, MSE658A, MSE659A, MSE670A, MSE671A, MSE681A, MSE682A, MSE693A, MSE694A

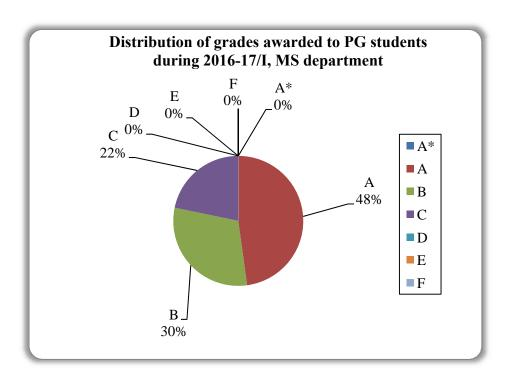
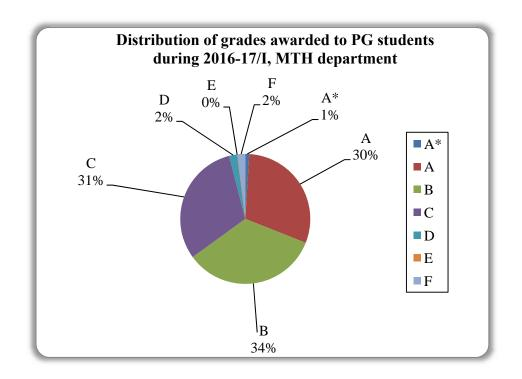
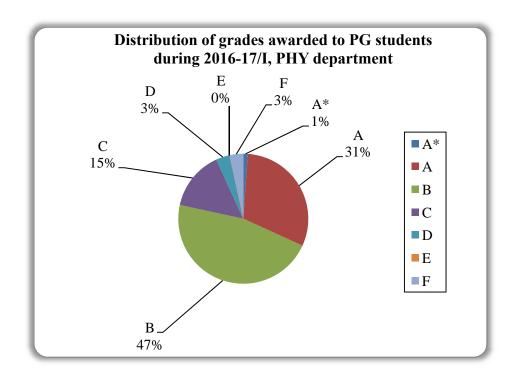


Figure 35
Data for course numbers: MS601A, MS602A, MS603A



**Figure 36**Data for course numbers: MTH391A, MTH412A, MTH428A, MTH612A, MTH648A, MTH649A, MTH656A, MTH658A, MTH659A, MTH667A, MTH673A, MTH676A, MTH688A, MTH690A, MTH697A, MTH699A, MTH701A, MTH753A, MTH754A, MTH755A.



**Figure 37**Data for course numbers: PHY563A, PHY565A, PHY590A, PHY601A, PHY603A, PHY605A, PHY615A, PHY647A, PHY672A, PHY681A, PHY682A, PHY690C, PHY690G, PHY690K, PHY698A

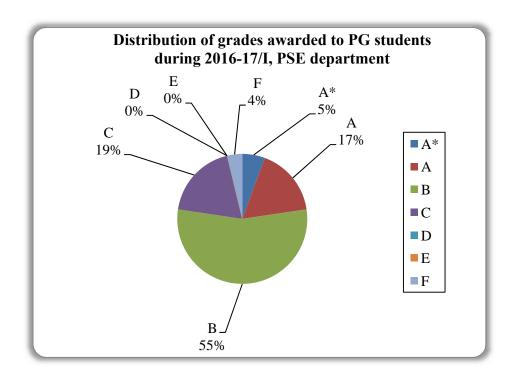


Figure 38
Data for course numbers: PSE601A, PSE602A, PSE603A

Annexure – 1

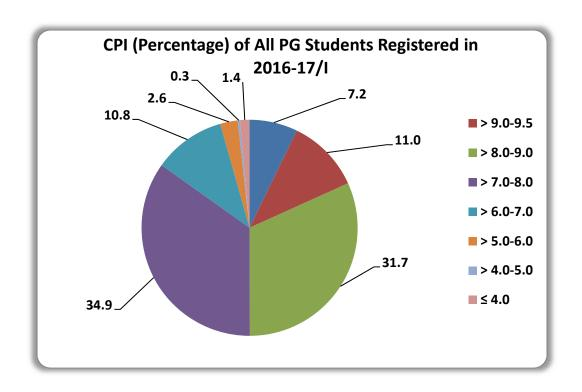
Average grade awarded to students across the Institute in 2016-17/I

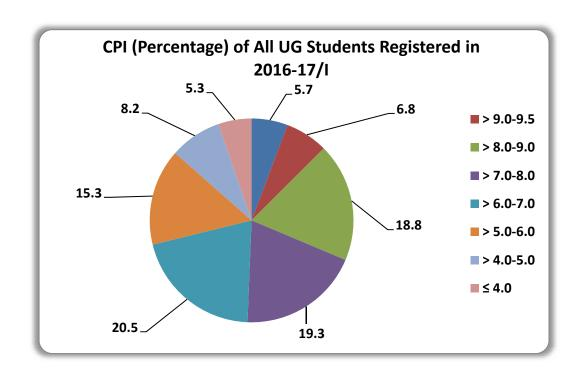
Category of Students							Average Grade		
	A*	A	В	С	D	Е	F	(out of 10.0)	
All UG students (including core courses)	2	20	31	26	14	2	5	6.9	
UG students, in Core courses only	1	17	31	27	17	2	5	6.6	
All PG Students	1	28	42	21	4	0	2	7.7	

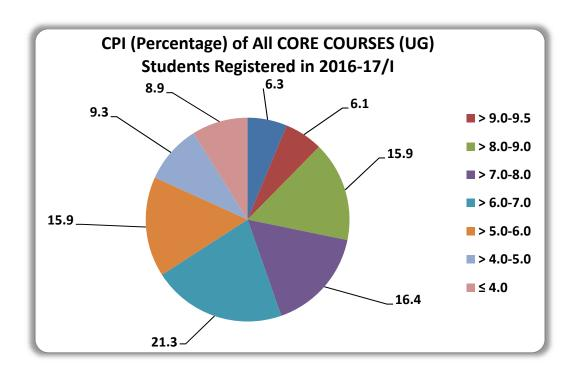
Annexure – 2

Cumulative Performance Index (CPI) Statistics of All Registered Students in 2016-17/I

Program	Total No.	> 9.5	> 9.0-9.5	> 8.0-9.0	> 7.0-8.0	> 6.0-7.0	> 5.0-6.0	> 4.0-5.0	≤ 4.0
PG	2440	176 (7.2%)	269 (11.0%)	774 (31.7%)	851 ( <b>34.9%</b> )	263 (10.8%)	64 (2.6%)	8 (0.3%)	35 (1.4%)
UG	4028	231 (5.7%)	273 (6.8%)	759 (18.8%)	777 (19.3%)	827 ( <b>20.5%</b> )	617 (15.3%)	331 ( <b>8.2%</b> )	213 ( <b>5.3%</b> )
CORE COURSES (UG)	988	62 (6.3%)	60 (6.1%)	157 (15.9%)	162 (16.4%)	210 (23.3%)	157 (15.9%)	92 ( <b>9.3%</b> )	88 ( <b>8.9%</b> )







\*