STATISTICAL REPORT

OF.

GRADES AWARDED

2016-17/II



JUNE-2017

Office of the Dean of Academic Affairs

Indian Institute of Technology Kanpur

LIST OF CONTENTS

S.No. CONTENTS Page No.

1	Figure 1: Distribution of all grades awarded to UG and PG students	1
	Across the institute.	
2	Figure 2: Distribution of all grades awarded to UG students	1
3	Figure 3: Distribution of all Core courses grades awarded to UG students	2
4	Figure 4: Distribution of all grades awarded to PG students	2
5	Figure 5: Distribution of all grades awarded to UG students	3
6	Figure 6: Distribution of all grades awarded to PG students	4
7	Figure 7: AE department distribution of grades awarded to UG students	5
8	Figure 8: BSBE department distribution of grades awarded to UG students	5
9	Figure 9: CE department distribution of grades awarded to UG students	6
10	Figure 10: CHE department distribution of grades awarded to UG students	6
11	Figure 11: CHM department distribution of grades awarded to UG students	7
12	Figure 12: CSE department distribution of grades awarded to UG students	7
13	Figure 13: EE department distribution of grades awarded to UG students	8
14	Figure 14: ES department distribution of grades awarded to UG students	8
15	Figure 15: HSS department distribution of grades awarded to UG students	9
16	Figure 16: IME department distribution of grades awarded to UG students	9
17	Figure 17: Design department distribution of grades awarded to UG students	10
18	Figure 18: ME department distribution of grades awarded to UG students	10
19	Figure 19: MSE department distribution of grades awarded to UG students	11
20	Figure 20: MTH department distribution of grades awarded to UG students	11
21	Figure 21: PHY department distribution of grades awarded to UG students	12
22	Figure 22: PSE department distribution of grades awarded to UG students	12
23	Figure 23: AE department distribution of grades awarded to PG students	13
24	Figure 24: BSBE department distribution of grades awarded to PG students	13
25	Figure 25: CE department distribution of grades awarded to PG students	14
26	Figure 26: CHE department distribution of grades awarded to PG students	14
27	Figure 27: CHM department distribution of grades awarded to PG students	15
28	Figure 28: CSE department distribution of grades awarded to PG students	15
29	Figure 29: EE department distribution of grades awarded to PG students	16
30	Figure 30: ES department distribution of grades awarded to PG students	16
31	Figure 31: HSS department distribution of grades awarded to PG students	17
32	Figure 32: IME department distribution of grades awarded to PG students	17
33	Figure 33: Design department distribution of grades awarded to PG students	18
34	Figure 34: ME department distribution of grades awarded to PG students	18
35	Figure 35: MSE department distribution of grades awarded to PG students	19
36	Figure 36: MSP department distribution of grades awarded to PG students	19
37	Figure 37: MTH department distribution of grades awarded to PG students	20
38	Figure 38: PHY department distribution of grades awarded to PG students	20
39	Figure 39: PSE department distribution of grades awarded to PG students	21

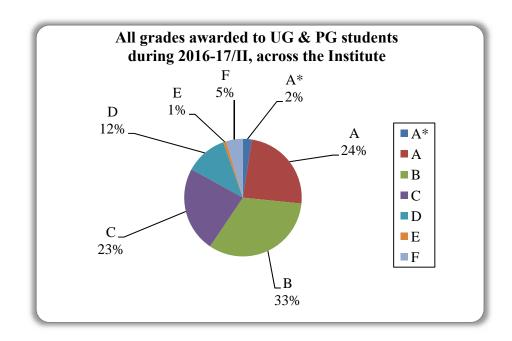


Figure 1
Distribution of all grades awarded to UG and PG students across the institute

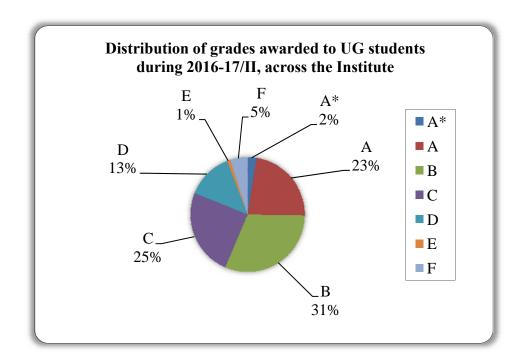


Figure 2 (UG students) include all students who have a 5 or 6-digit roll number (All B.Tech, Msc-2yr, BT part of BT-MT)

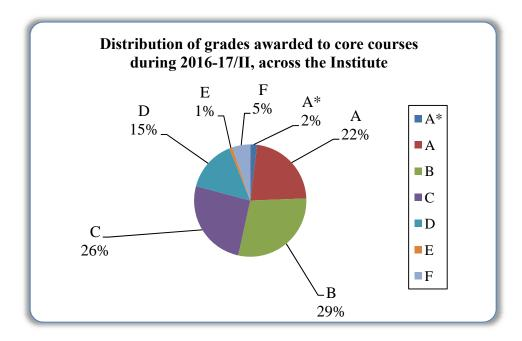


Figure3: Data for Core course numbers: ART105A, CHM101A, CHM102A, CSO201A, CSO202A, ECO101A, ENG124A, ESC101A, ESC201A, ESO201A, ESO202A, ESO203A, ESO207A, HSO201A, LIF101A, MSO201A, MTH101A, MTH102A, PHI141A, PHY101A, PHY102A, PHY103A, PSO201A, PSY151A, SOC171A, TA101A, TA201A, TA202A

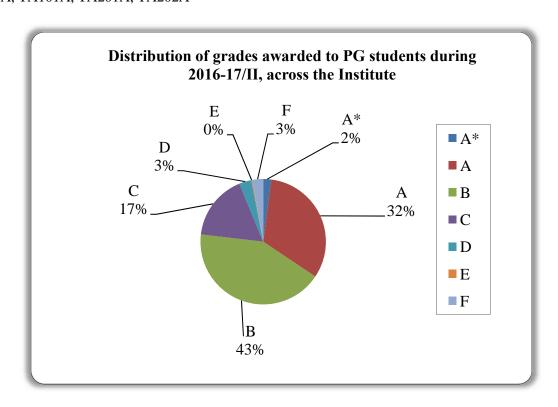


Figure 4: PG students include all students (All M.Tech, MT Part of BT-MT, PhD, MBA, M.Des, VLFM)

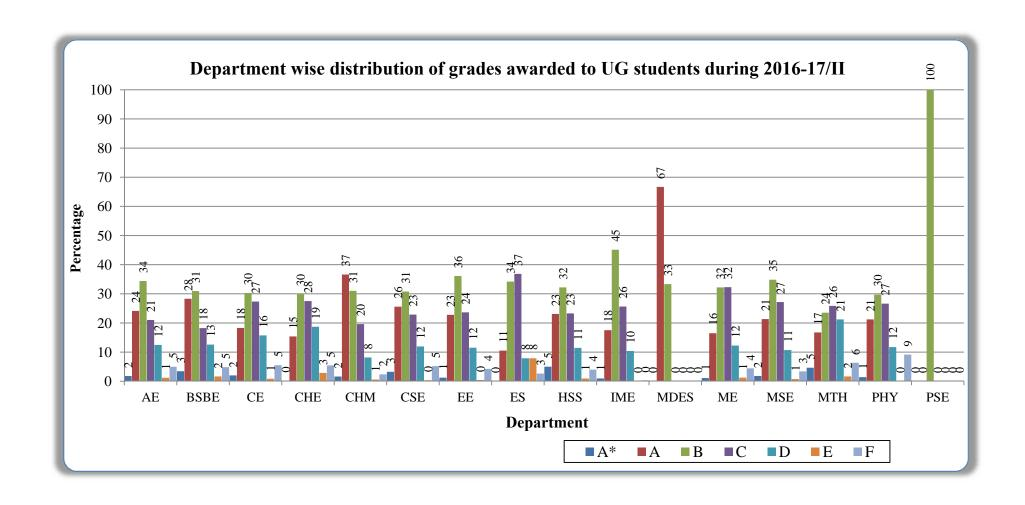


Figure 5: Distribution of all grades awarded to UG students

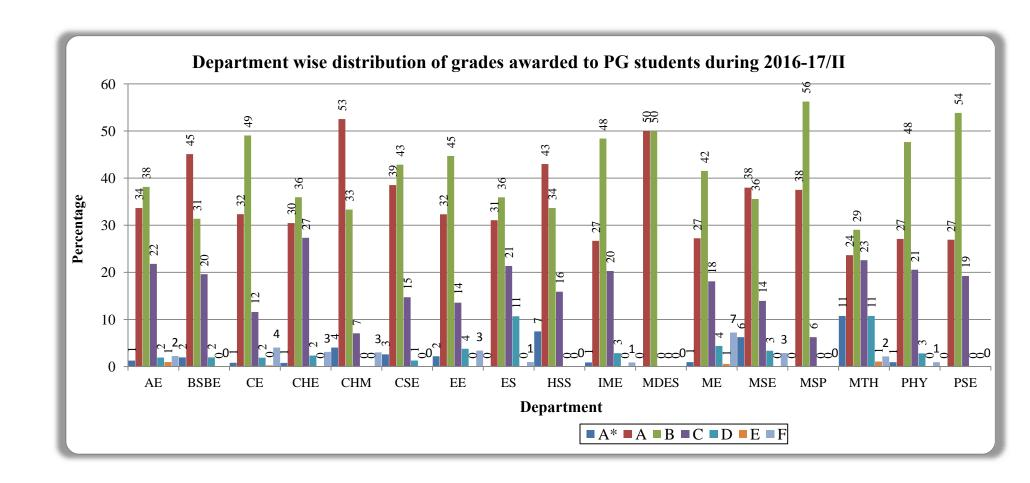


Figure 6: Distribution of all grades awarded to PG students

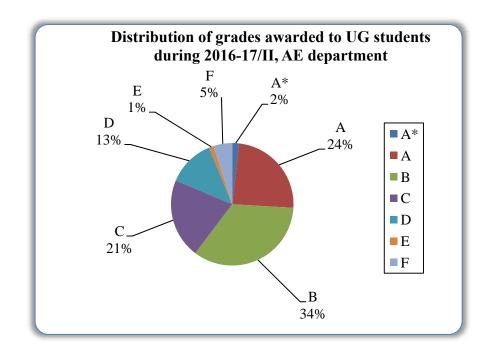


Figure 7
Data for course numbers: AE211A, AE251A, AE322A, AE331, AE331A, AE341A, AE351A, AE361A, AE421A, AE462A, AE471A, AE472A, AE604A, AE608A, AE621A, AE625A, AE641A, AE660A, AE662A, AE665A, AE675A, AE676A, AE681A, AE690A, AE693A, AE694A, AE698A, AE747A, TA101A

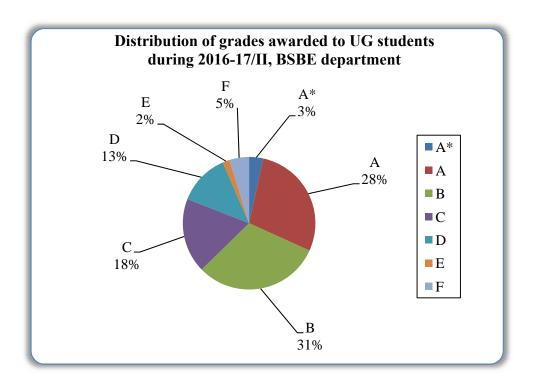


Figure 8
Data for course numbers: BSE221A, BSE222A, BSE223A, BSE321A, BSE322A, BSE399A, BSE421A, BSE499A, BSE615A, BSE616A, BSE652A, BSE653A, BSE654A, LIF101A

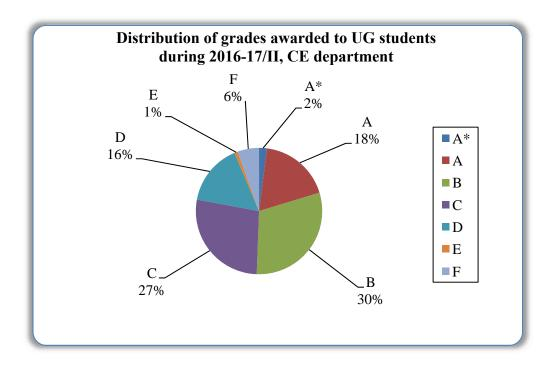


Figure 9Data for course numbers: CE242A, CE262A, CE272A, CE332A, CE352A, CE372A, CE382A, CE412A, CE432A, CE462A, CE491A, CE492A, CE493A, CE613A, CE617A, CE628A, CE629A, CE630A, CE632A, CE634A, CE636A, CE643B, CE645A, CE647A, CE667A, CE669A, CE674A, CE688A, CE721A, CE725B, CE760A, CE761B, CE762B, CE763A, CE764A, CE765B, CE766A, ESO202A

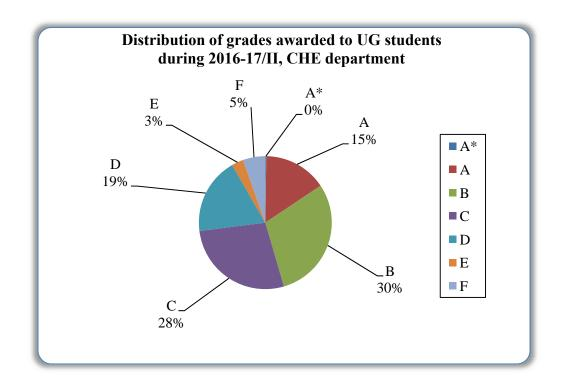


Figure 10Data for course numbers: CHE211A, CHE221A, CHE261A, CHE331A, CHE381A, CHE391A, CHE398A, CHE463A, CHE600A, CHE611A, CHE616A, CHE622A, CHE633A, CHE659A, CHE679A, CHE688A, ESO201A

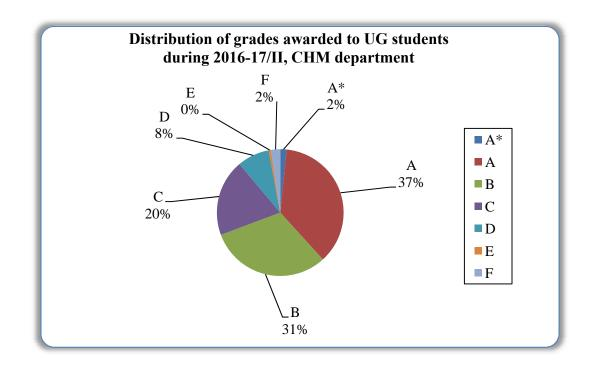


Figure 11Data for course numbers: CHM101A, CHM102A, CHM202A, CHM222A, CHM242A, CHM322A, CHM342A, CHM344A, CHM392A, CHM402A, CHM443A, CHM481A, CHM614A, CHM622A, CHM626A, CHM631A, CHM632A, CHM649A, CHM651A, CHM662A, CHM684A, CHM695A, CHM699A, CHM700, CSO201A, CSO202A

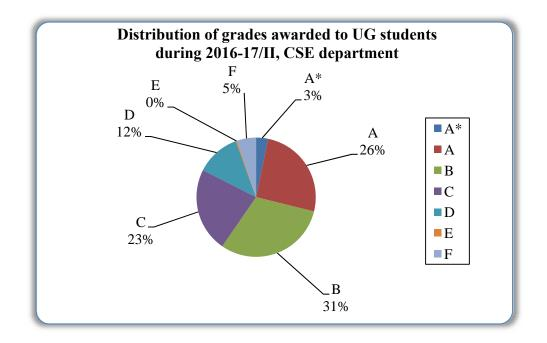


Figure 12Data for course numbers: CS220A, CS251A, CS315A, CS335A, CS396A, CS422A, CS498A, CS499A, CS628A, CS636A, CS641A, CS645A, CS648A, CS656A, CS663A, CS681A, CS687A, CS698H, CS698O, CS698P, CS698S, CS698U, CS727A, CS773A, CS785A, ESC101A, ESO207A

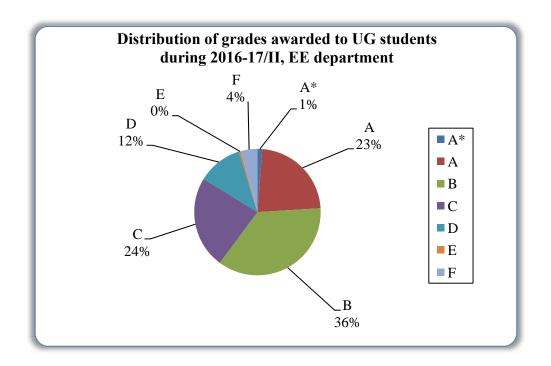


Figure 13Data for course numbers: EE210A, EE250A, EE301A, EE311A, EE321A, EE340A, EE360A, EE381A, EE391A, EE392A, EE492A, EE600A, EE609A, EE618A, EE619A, EE622A, EE623A, EE626A, EE627A, EE643A, EE644A, EE646A, EE648A, EE649A, EE662A, EE665A, EE668A, EE670A, EE671A, EE681A, EE698G, EE698K, EE698N, ESC201A, ESO203A

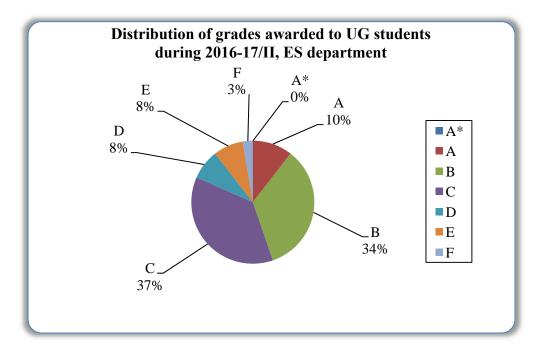


Figure 14Data for course numbers: ES647A, ES658A

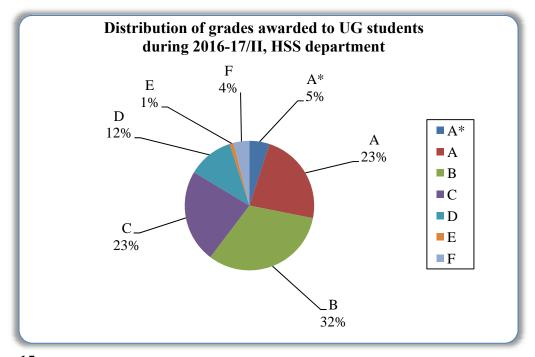


Figure 15Data for course numbers: ART105A, ART401A, ART411A, ART703A, ECO101A, ECO221A, ECO261A, ECO311A, ECO342A, ECO399A, ECO413A, ECO499A, ECO501A, ECO522A, ECO541A, ECO543A, ECO735A, ECO753A, ENG124A, ENG433A, ENG437A, ENG438A, ENG440A, ENG452A, ENG453A, ENG546A, ENG743A, HSO201A, PHI141A, PHI447A, PHI450A, PHI455A, PSY151A, PSY451A, PSY454A, PSY499A, PSY770A, PSY790A, PSY792A, SOC171A, SOC470A, SOC473A, SOC481A

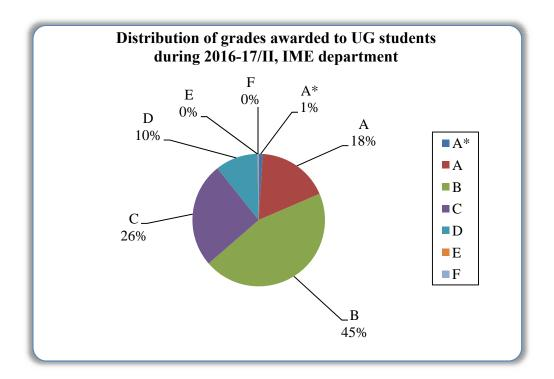


Figure 16Data for course numbers: IME611A, IME624A, IME625A, IME634A, IME637A, IME671A, IME672A, MBA616A, MBA617A, MBA621A, MBA626A, MBA633A, MBA645A, MBA666A, MBA676A, MBA683A, MBA733A, MBA741A, MBA748A, MBA749A

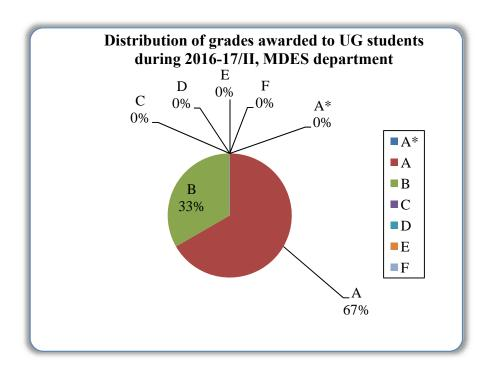


Figure 17
Data for course numbers: DES623A, DES627A, DES682A, DES698A

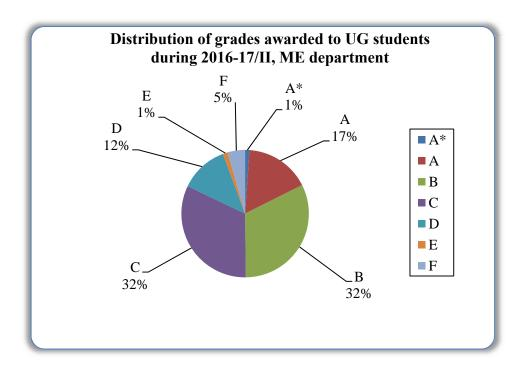


Figure 18

Data for course numbers: ME222A, ME231A, ME341A, ME351A, ME354A, ME452A, ME461A, ME601A, ME627A, ME630A, ME631A, ME632A, ME639A, ME642A, ME643A, ME645A, ME648A, ME644A, ME675A, ME676A, ME728A, ME730A, ME751A, ME757A, ME766A, ME773A, ME774A, ME778A, NT614A, NT621A, NT631A, NT642A, NT651A, TA202A

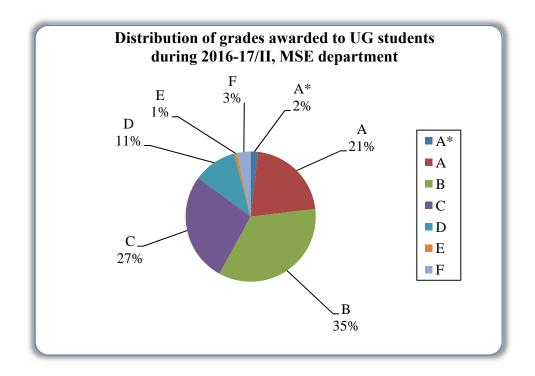


Figure 19Data for course numbers: MSE202A, MSE203A, MSE204A, MSE304A, MSE305A, MSE312A, MSE314A, MSE315A, MSE398A, MSE421A, MSE449A, MSE497A, MSE604A, MSE617A, MSE624A, MSE631A, MSE638A, MSE639A, MSE648A, MSE661A, MSE667A, MSE675A, MSE676A, MSE683A, TA201A

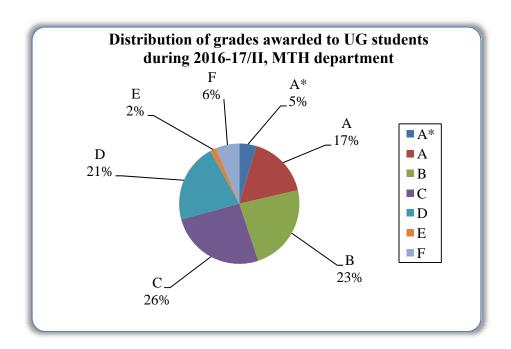


Figure 20
Data for course numbers: MSO201A, MTH101A, MTH102A, MTH204A, MTH302A, MTH304A, MTH305A, MTH308A, MTH309A, MTH392A, MTH393A, MTH404A, MTH416A, MTH418A, MTH421A, MTH424A, MTH426A, MTH511A, MTH513A, MTH514A, MTH516A, MTH522A, MTH598A, MTH599A, MTH611A, MTH621A, MTH628A, MTH633A, MTH635A, MTH640A, MTH653A, MTH671A, MTH672A, MTH675A, MTH686A, MTH729A, MTH732A

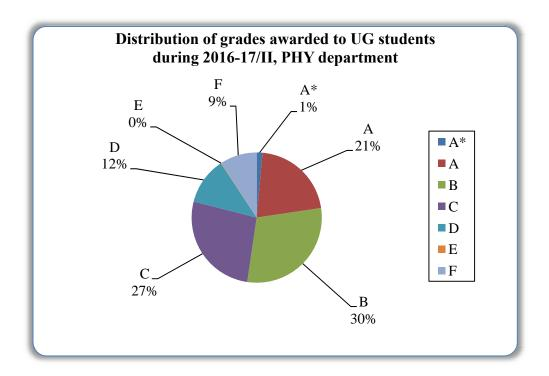


Figure 21Data for course numbers: PHY101A, PHY102A, PHY103A, PHY210A, PHY226B, PHY301A, PHY402A, PHY412A, PHY422A, PHY432A, PHY461A, PHY462A, PHY473A, PHY500A, PHY501A, PHY502A, PHY524A, PHY526A, PHY553A, PHY557A, PHY558A, PHY566A, PHY568A, PHY590A, PHY624A, PHY634A, PHY680A, PHY690I, PHY693A, PSO201A

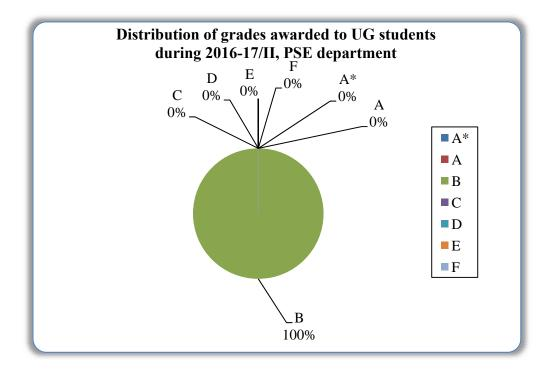


Figure 22
Data for course numbers: PSE605A

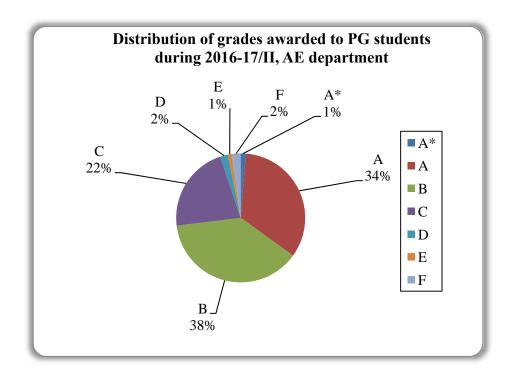


Figure 23Data for course numbers: AE421A, AE462A, AE471A, AE604A, AE608A, AE612A, AE621A, AE625A, AE641A, AE648A, AE660A, AE662A, AE665A, AE675A, AE676A, AE681A, AE687A, AE690A, AE693A, AE694A, AE698A, AE747A

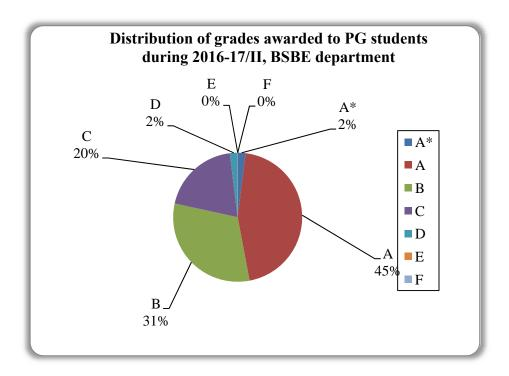


Figure 24Data for course numbers: BSE322A, BSE612A, BSE614A, BSE615A, BSE616A, BSE633A, BSE652A, BSE653A, BSE654A

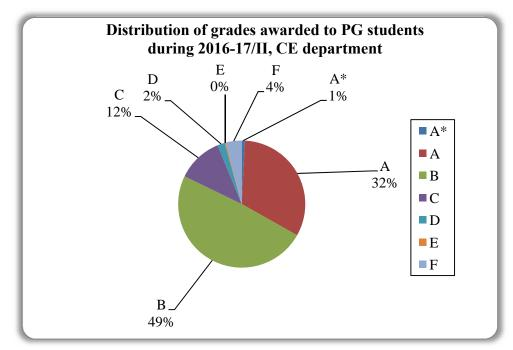


Figure 25
Data for course numbers: CE412A, CE432A, CE612A, CE613A, CE617A, CE619A, CE622A, CE623A, CE628A, CE629A, CE630A, CE632A, CE634A, CE636A, CE642A, CE643B, CE645A, CE647A, CE667A, CE668A, CE669A, CE673A, CE674A, CE676A, CE682A, CE688A, CE690A, CE721A, CE725B, CE760A, CE761B, CE762B, CE763A, CE764A, CE765B, CE766A

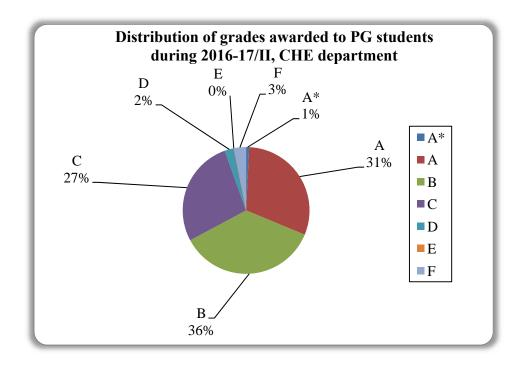


Figure 26Data for course numbers: CHE600A, CHE602A, CHE611A, CHE616A, CHE622A, CHE633A, CHE642A, CHE646A, CHE659A, CHE679A, CHE681A, CHE688A

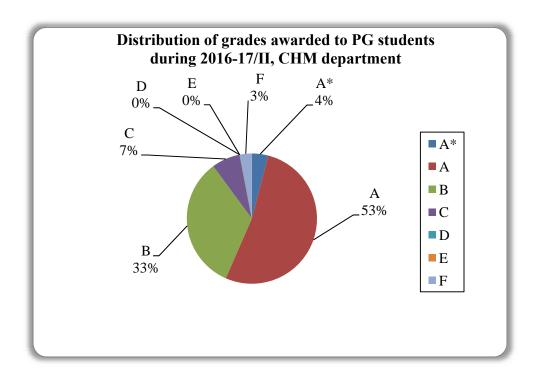


Figure 27Data is for course numbers: CHM402A, CHM443A, CHM599, CHM614A, CHM622A, CHM626A, CHM631A, CHM632A, CHM649A, CHM651A, CHM662A, CHM684A, CHM695A, CHM699A

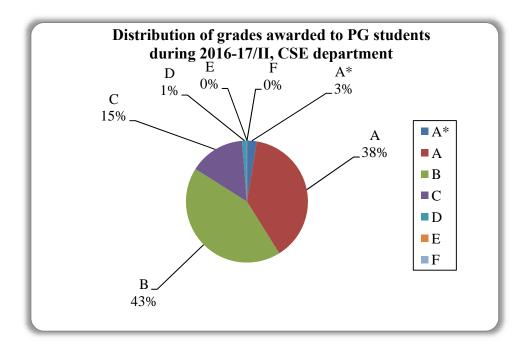


Figure 28Data for course numbers: CS628A, CS636A, CS641A, CS644A, CS645A, CS648A, CS656A, CS663A, CS681A, CS687A, CS698H, CS698O, CS698P, CS698S, CS698U, CS727A, CS773A, CS785A

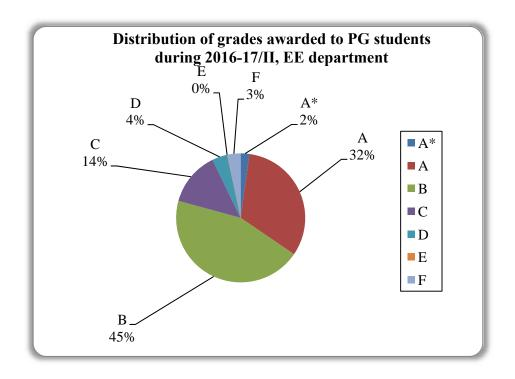


Figure 29Data for course numbers: EE360A, EE600A, EE609A, EE618A, EE619A, EE620A, EE622A, EE623A, EE626A, EE627A, EE633A, EE635A, EE636A, EE637A, EE639A, EE643A, EE644A, EE646A, EE648A, EE649A, EE658A, EE660A, EE662A, EE665A, EE668A, EE670A, EE671A, EE677A, EE681A, EE698G, EE698K, EE698N, EE698O

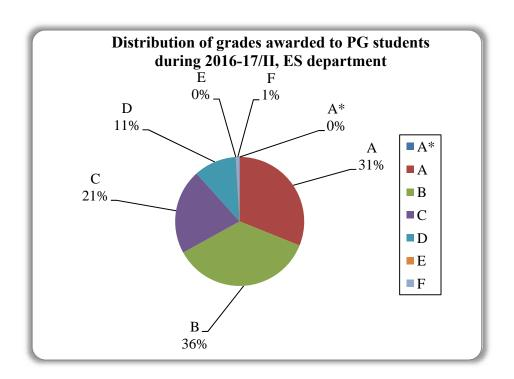


Figure 30Data for course numbers: ES645A, ES647A, ES648A, ES649A, ES656A, ES657A, ES658A, ES660A

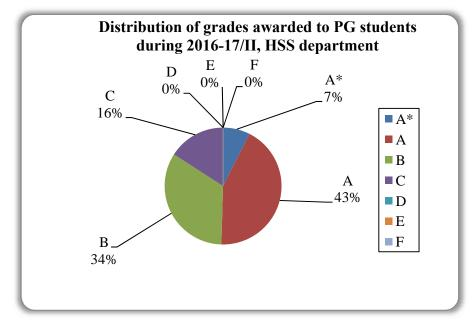


Figure 31
Data for course numbers: ART411A, ART703A, ECO522A, ECO541A, ECO543A, ECO735A, ECO747A, ECO753A, ECO756A, ECO761A, ECO762A, ENG708A, ENG709A, ENG743A, ENG750A, ENG751A, ENG752A, PHI758A, PHI765A, PHI774A, PSY151A, PSY770A, PSY775A, PSY792A, PSY798A, SOC732A, SOC745A, SOC752A

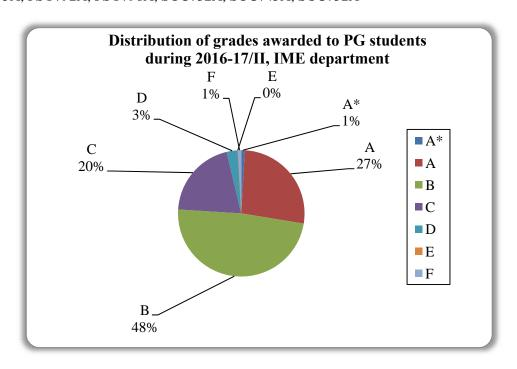


Figure 32Data for course numbers: IME611A, IME624A, IME625A, IME634A, IME637A, IME642A, IME671A, IME672A, IME700A, MBA616A, MBA617A, MBA621A, MBA626A, MBA633A, MBA648A, MBA652A, MBA661A, MBA666A, MBA676A, MBA683A, MBA715A, MBA733A, MBA741A, MBA747A, MBA748A, MBA749A, MBA775A

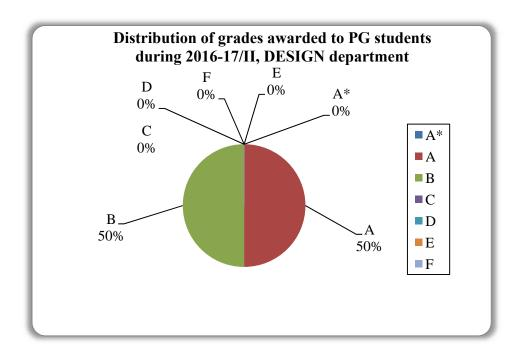


Figure 33
Data for course numbers: DES623A, DES627A, DES682A, DES698A

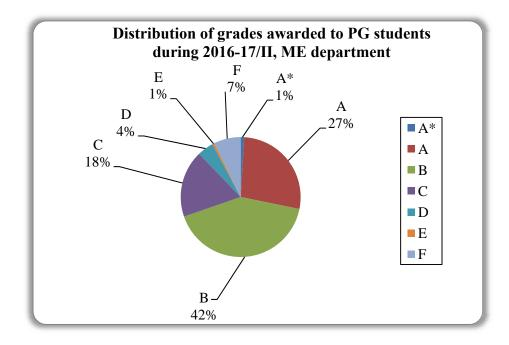


Figure 34Data for course numbers: ME601A, ME617A, ME621A, ME622A, ME625A, ME626A, ME627A, ME630A, ME631A, ME632A, ME639A, ME642A, ME643A, ME645A, ME648A, ME649A, ME663A, ME664A, ME675A, ME676A, ME681A, ME701A, ME728A, ME730A, ME751A, ME757A, ME766A, ME773A, ME774A, ME778A, NT614A, NT621A, NT631A, NT642A, NT651A

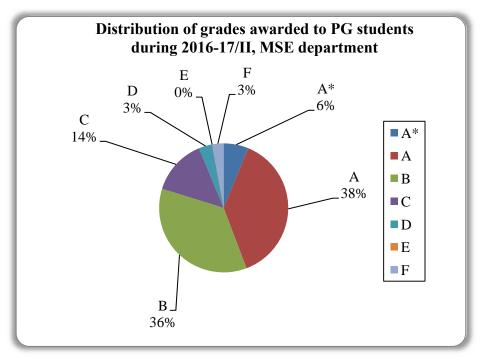


Figure 35Data for course numbers: MSE349A, MSE421A, MSE604A, MSE616A, MSE617A, MSE624A, MSE631A, MSE638A, MSE639A, MSE648A, MSE661A, MSE667A, MSE675A, MSE676A, MSE683A

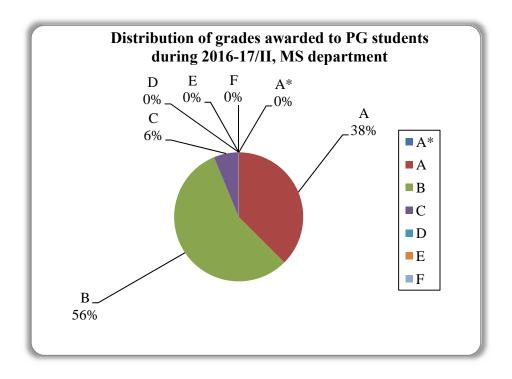


Figure 36
Data for course numbers: MS604A, MS605A

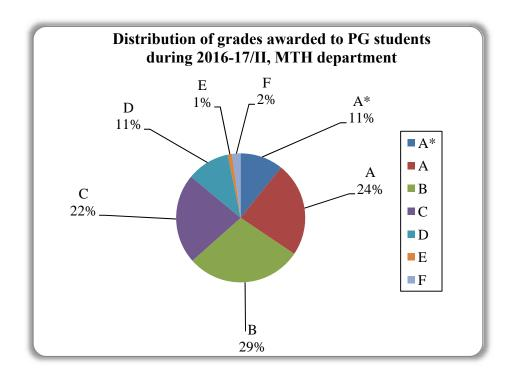


Figure 37Data for course numbers: MTH418A, MTH511A, MTH514A, MTH522A, MTH611A, MTH628A, MTH635A, MTH640A, MTH652A, MTH653A, MTH672A, MTH675A, MTH686A, MTH697A, MTH698A, MTH729A, MTH751A, MTH752A

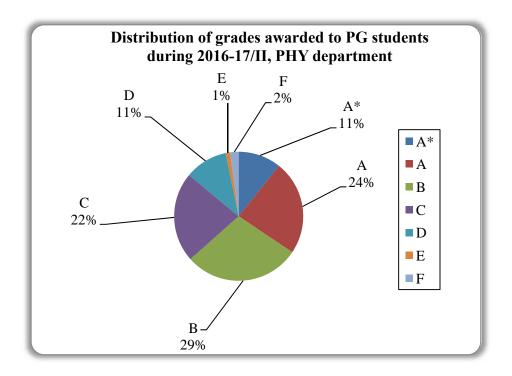


Figure 38Data for course numbers: PHY402A, PHY422A, PHY566A, PHY568A, PHY599A, PHY602A, PHY604A, PHY624A, PHY634A, PHY680A, PHY690I, PHY690J, PHY690L, PHY690V, PHY693A, PHY699A

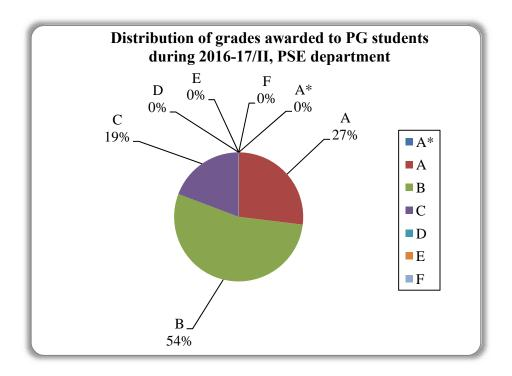


Figure 39Data for course numbers: PSE604A, PSE605A

Annexure – 1

Average grade awarded to students across the Institute in 2016-17/II

Category of Students								Average Grade (out of	
	A*	A	В	С	D	Е	F	10.0)	
All UG students (including core courses)	3	23	31	25	13	1	5	6.9	
UG students, in Core courses only	2	22	29	26	15	1	5	6.9	
All PG Students	2	32	42	17	3	0	3	8.0	

Annexure – 2

Cumulative Performance Index (CPI) Statistics of All Registered Students in 2016-17/II

Program	Total No.	> 9.5	> 9.0-9.5	> 8.0-9.0	> 7.0-8.0	> 6.0-7.0	> 5.0-6.0	> 4.0-5.0	≤ 4.0
PG	2399	182 (7.6%)	277 (11.5%)	801 (33.4%)	854 (35.6%)	215 (9.0%)	36 (1.5%)	8 (0.3%)	26 (1.1%)
UG	4063	227 (5.6%)	313 (7.7%)	803 (19.8%)	847 (20.8%)	825 (20.3%)	569 (14.0%)	287 (7.1%)	192 (4.7%)
CORE COURSES (UG)	988	47 (4.8%)	61 (6.2%)	173 (17.5%)	177 (17.9%)	219 (22.2%)	142 (14.4%)	82 (8.3%)	87 (8.8%)

