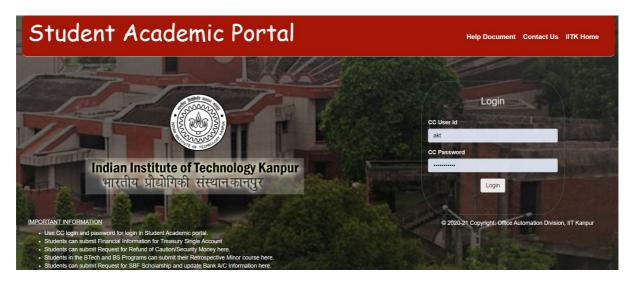
Student Financial Information for Treasury Single Account

Step 1: Open Student Academic Portal using URL: https://oag.iitk.ac.in/studiitk in browser

Step 2: Login with CC login and password



Step 3: After successful login, Click on "Bank Information For Scholarship"




Please fill Bank Account Information form and click on Submit.

Student Academic Portal




Step 4: After successful filled Bank Information For Scholarship, Click on "Student Financial Information for Treasury Single Account"



Step 5: Please fill form and click on Declaration check box for submit. After final submission, check your email.

Student Academic Portal



Important Instructions:

- Please enable JavaScript in your browser.
- ❖ Mozilla Firefox and Google chrome browser are supported to access the portal
- ❖ All the fields which have * in red colour are mandatory
- ❖ Do not use Bullets and special character when inputting information.
- Do not use copy and paste command.
- ❖ If you experience any technical difficulties in the online process, please write to: oaacad@iitk.ac.in with Roll No, Name, Department and Program etc.